

International Sourcing Benchmarking Study

Selected Results Automotive/Machinery and Industrial

CfSM – Centrum für Supply Management



The global sourcing study is the **first globally spanning study** of its kind.

The study was conducted by CfSM and University of Wuerzburg from July 2006 to June 2007.

Included are companies situated in **all important industrial nations**, as well as many other large businesses from the remaining European and Asian countries.

The study was addressed exclusively to purchasing officers of companies doing business in industry and commerce.

Nearly 400 companies took part in the study.



About the study

The study was supported by:

Austria	BMŎ
Belgium	abca
Belgium	ИiР
Canada	PMAC
Denmark	dif
Finland	Sacomen Logisztikkayhdishys ry
France	
Germany	
Great Britain	()
India	

Bundesverband Materialwirtschaft, Einkauf und Logistik in Österreich (BMÖ) Association Belge des Cadres d'Achat et de Logistique (ABCAL) Vereniging voor Inkoop en Bedrijfslogistiek (VIB) Purchasing Management Association of Canada (PMAC) Dansk Indkøbs- og Logistikforum (DILF) Suomen Logistiikkayhdistys (LOGY) Compagnie des Dirigeants d'Approvisionnement et Acheteurs de France (CDAF) Bundesverband Materialwirtschaft, Einkauf und Logistik e.V. (BME) The Chartered Institute of Purchasing & Supply

Indian Institute of Materials Management (IIMM)

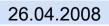




About the study

The study was supported by:

Netherlands	NEVI	Nederlandse Vereniging voor Inkoop Management (NEVI)
Norway	NIMA	Norsk Forbund for Innkjøp og Logistikk (NIMA)
Singapore	Silpnn	Singapore Institute of Purchasing and Materials Management (SIPMM)
South Africa		Institute of Purchasing and Supply South Africa (IPSA)
Spain		Asociacion Espanola de Responsables de Compras y de Existencias (AERCE)
Sweden	Silf	Inköp and Logistik (1&L) / Silf COMPETENCE
Switzerland	Swiss Procurement 11	Schweizerischer Verband für Materialwirtschaft und Einkauf (SVME)
Thailand		Purchasing and Supply Chain Management Association of Thailand (PSCMT)
USA	institute for supply management	Institute for Supply Management (ISM) CAPS





Company / business unit data

- Country of headquarters
- Industry

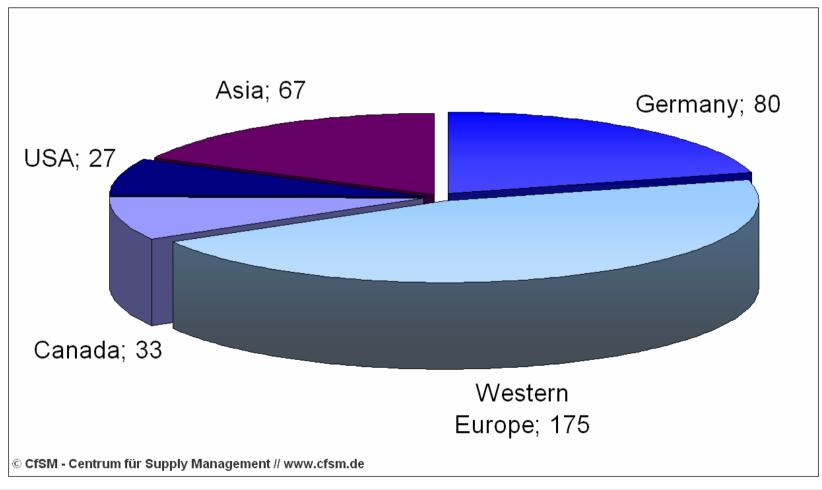
Part A





Country of headquarters

- 384 companies took part in the study
- (other countries (2) in sample not presented here)

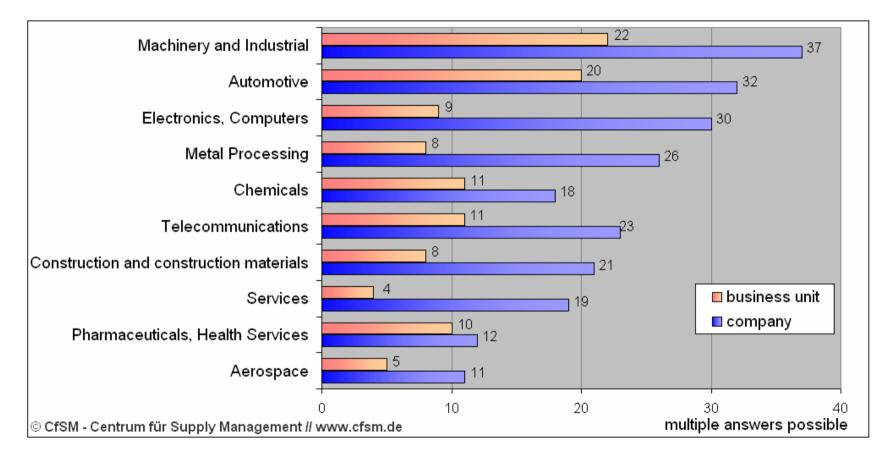


26.04.2008



Industry where company / business unit is mainly operating in

 answers are related either to the company or the business unit/division – depending on the level of responsibility of the answering person





Specific Data of the Purchasing / Supply / Sourcing unit

- geographical regions where the total spend is consumed today and in the future
- sourcing regions for different consumption regions
- motivation

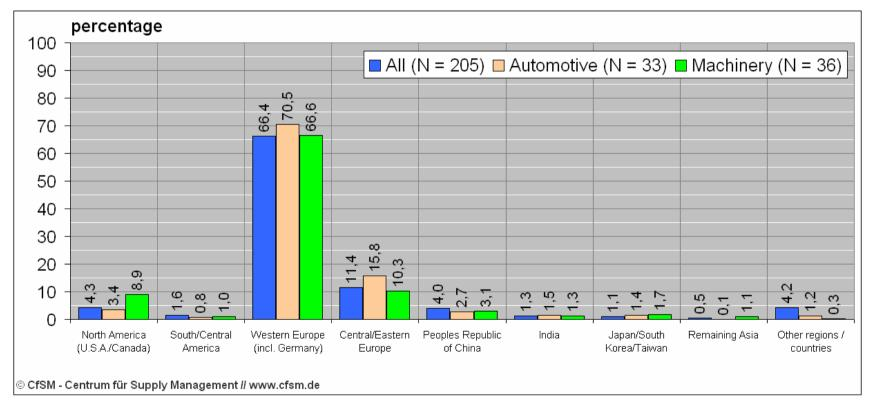
Part B

• potential benefits of different sourcing regions



Geographical regions where total spend is consumed by <u>Western European Companies</u>

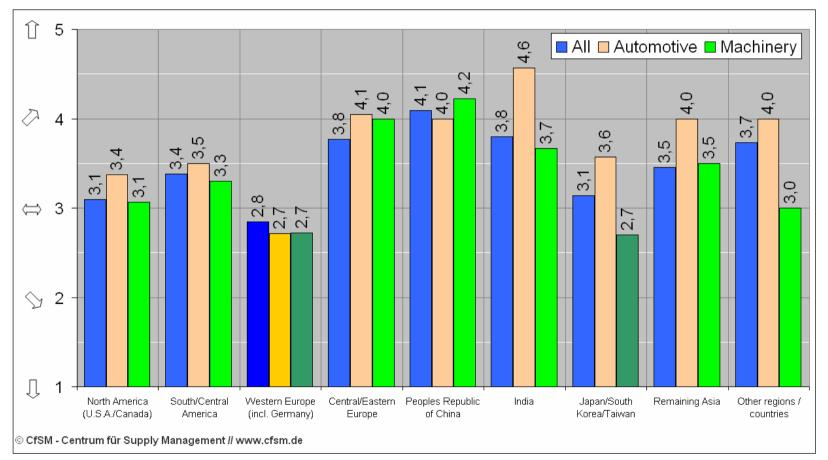
- Today WEC consume two thirds of their total spend in WE and can be therefore considered as being rather focused on domestic and regional production
- Only CEE can be considered as being a relevant second manufacturing region (esp. automotive); with the exception of NA for machinery





Change of consumption region in next five years (Western European Companies)

- WEC will increase production first of all in CN, closely followed by India and CEE
- Automotive will increase in ASIA (without CN) significant above average
- Consumption of total spend and therefore production in WE will slightly decrease

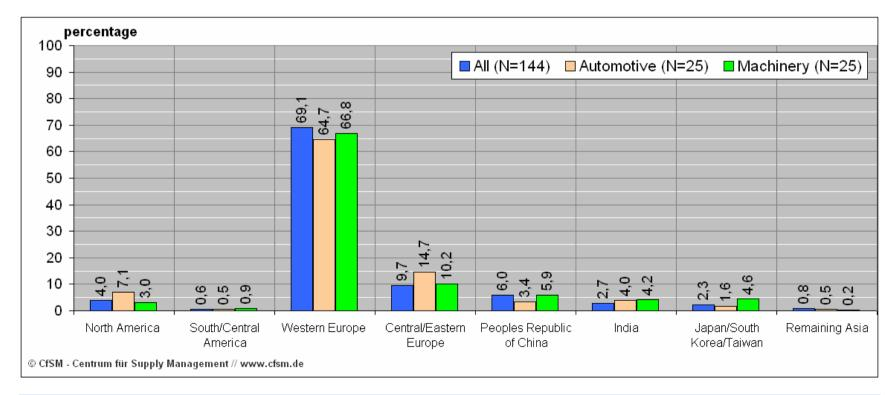


26.04.2008



Geographical region where total spend consumed in <u>Western Europe</u> is sourced from

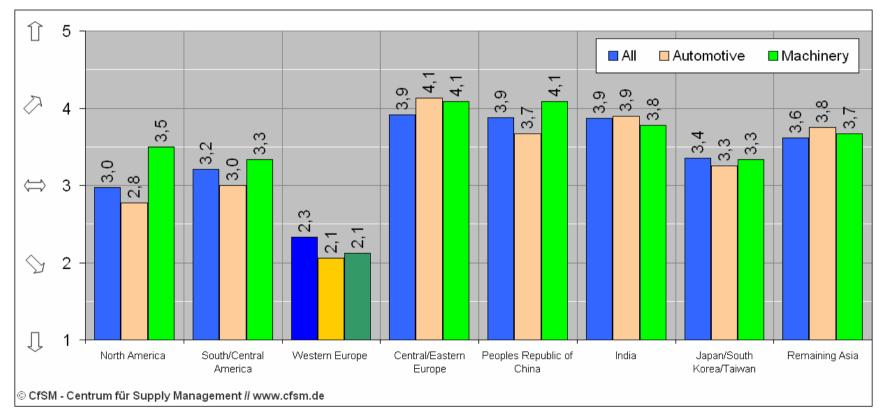
- Total spend consumed in WE is mainly sourced in this region (69%)
- Only CEE (9.7%) plays a significant role as supply market, followed by CN (6%), while others fall behind
- Today automotive is above average in CEE and NA, slightly behind in CN
- Machinery is about average with the exeption of JP/KR/TW





How will this change over the next 5 years (2007-2011) (Western European Countries)?

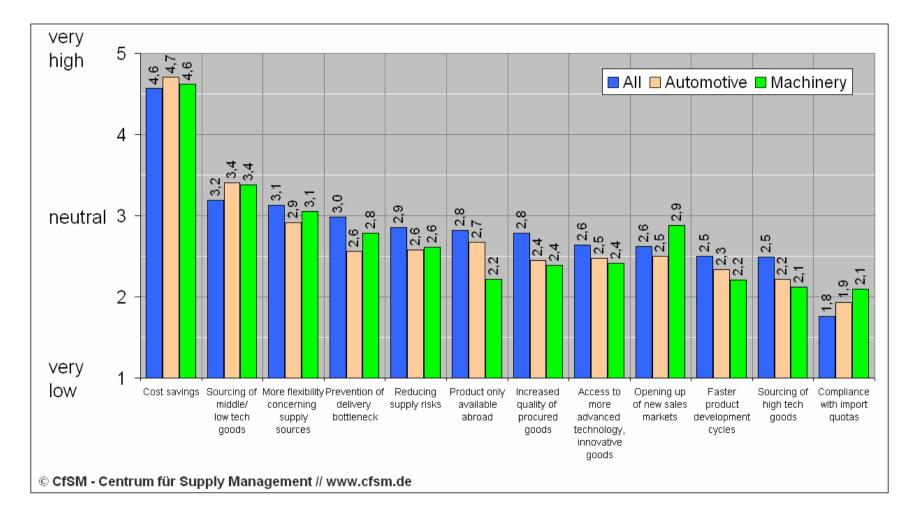
- CEE, CN, and India will become more attractive supply markets, followed by remaining asia
- Sourcing from WE for consumption in WE will decrease significantly
- CEE is slightly more attractive then Asia to automotive and machinery
- Automotive and machinery will reduce the share of WE sourcing above average





Motivation – original decision to source internationally (answered by <u>Western European Companies</u>)

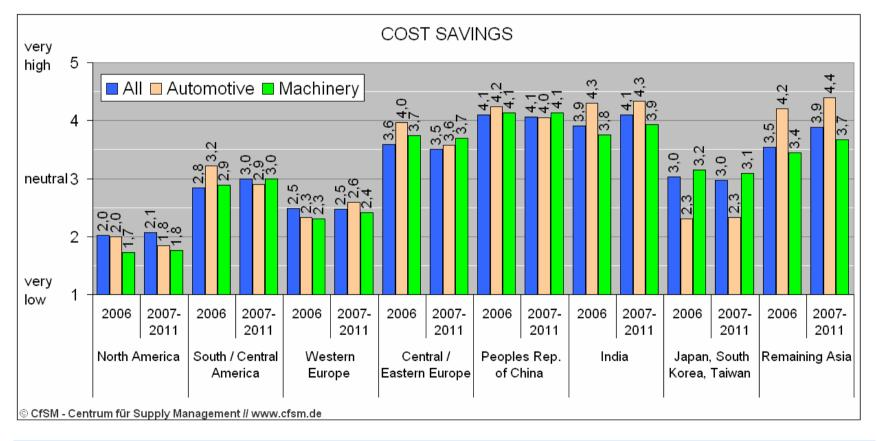
• WEC are mainly cost driven in Global Sourcing





Benefits for supplies from sourcing regions today and for the next 5 years (answered by <u>Western European Companies</u>)

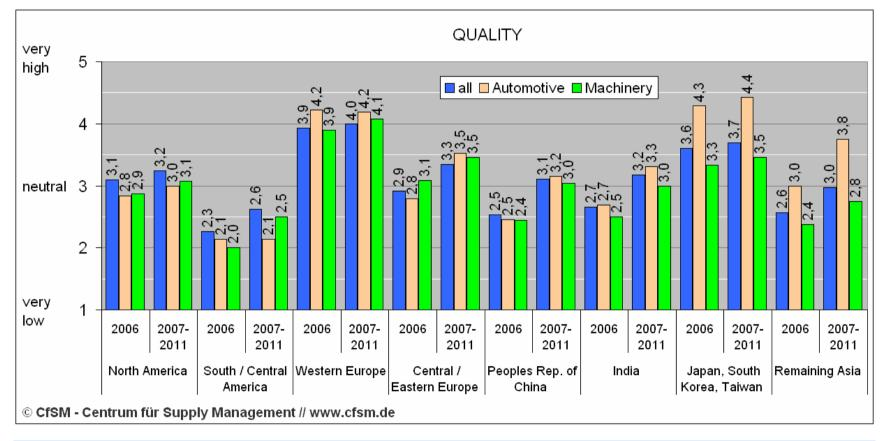
- Today highest potential for cost savings are supposed in CN and India
- In the next years remaining Asia (Vietnam, Cambodia etc.) will catch up CN and India; for automotive it will outpace CN and India
- CEE will loose slightly potential





Benefits for supplies from sourcing regions today and for the next 5 years (answered by <u>Western European Companies</u>)

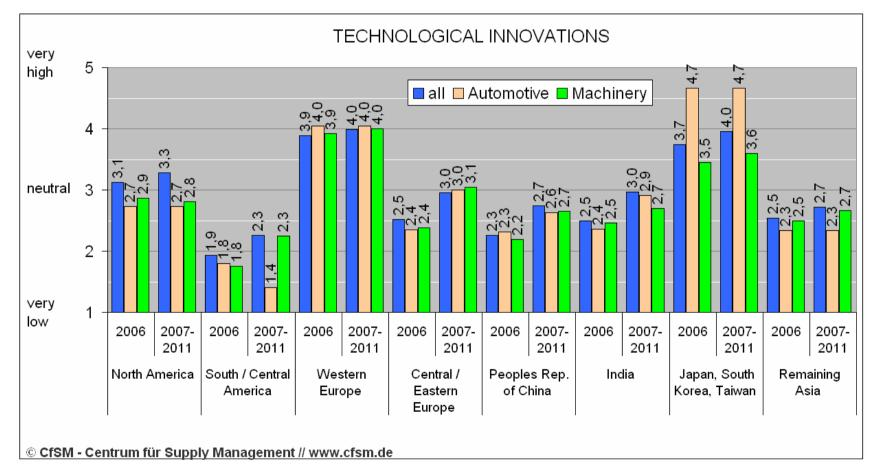
- Today CN, India and remaining Asia are clearly behind WE for quality reasons
- CEE will keep the advantage among LCCs
- automotive: JP/KR/TW will keep their strong position; remaining Asia will outpace all LCCs





Benefits for supplies from sourcing regions today and for the next 5 years (answered by <u>Western European Companies</u>)

- Today all LCCs are clearly behind WE
- In the next years they will catch up a little but won't be able to close the gap
- automotive: JP/KR/TW will keep their strong position



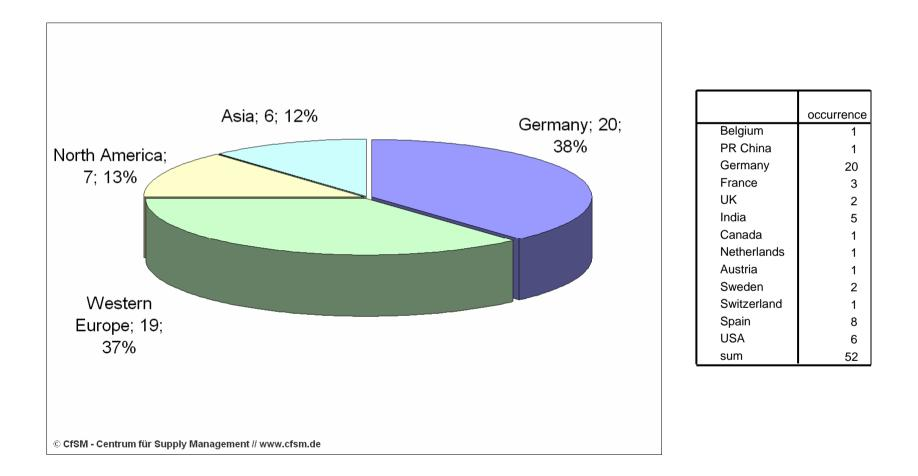


Part C

Analysis demographics

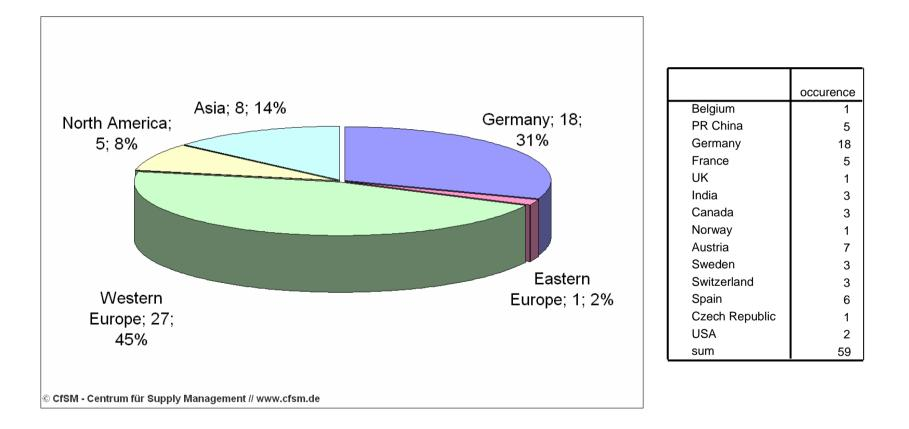


Analysis demographics: Automotive





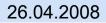
Analysis demographics: Machinery and Industrial





Part D

Further evaluations





Further perspective of evaluation

- "average" vs. "best-in-class"
- view of north american and asian countries and companies
- view of different industries
- view of companies with different sizes
- view of different products (raw materials, semi-finished, finished)



Further statistical evaluation

- most competitive factors and competitive position in the industry
- total spend today; changes over the past 5 and the next 5 years
- highest purchasing officer (rank, reporting)
- purchasing/supply operating expenditures (budget) today; changes over the past 5 and the next 5 years
- purchasing/supply operating expenditures (budget) for international sourcing today; changes over the past 5 and the next 5 years
- net effects of hard savings today; over the past 5 and the next 5 years
- number of employees assigned to strategic tasks; share related to all employees in purchasing/supply organization; changes over the past 5 and the next 5 years



Further statistical evaluation

- key performance indicators to which the superior set targets
- strategic behaviour of the supply organization
- institutions/organizational designs to support international sourcing
- locations of the purchasing organization



In-depth analysis

- influence on share of international sourcing (size of enterprise, international sourcing experience...)
- differences in sourcing pattern acording to geografical regions
- correlation between benefits of a sourcing region and the share of international sourcing
- correlation between success of international sourcing and the structure, size and budget of the purchasing organization
- etc.



Contact

For an in-depth benchmarking according to <u>your</u> company profile

please contact: Dr. Holger Mueller Centre for Supply Management <u>Holger.Mueller@cfsm.de</u> phone +49-351-8106638 <u>www.cfsm.de</u>